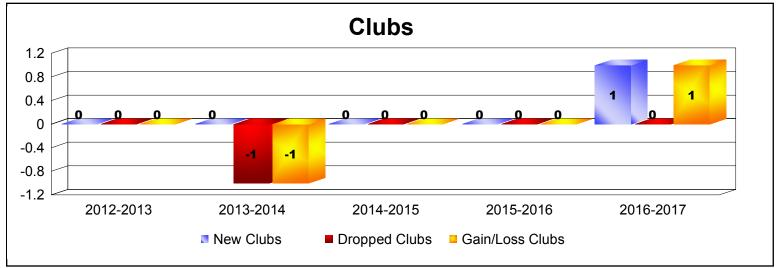
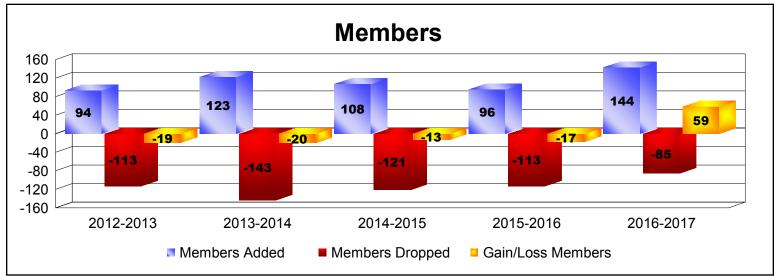
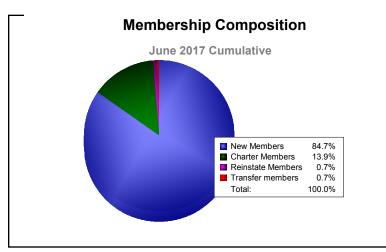
District 20 S

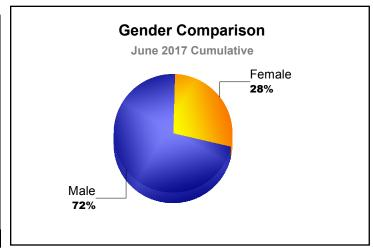
As of June 2017 Cumulative

| Year | New Clubs | Dropped Clubs | Gain/ Loss Clubs | New Members | Charter Members | Reinstate Members | Transfer Members | Total Member Added | Total Members Dropped | Gain/ Loss Members |
|-----------|--------------|------------------|------------------------|----------------|--------------------|----------------------|---------------------|--------------------------|-----------------------------|--------------------------|
| 2012-2013 | 0 | 0 | 0 | 88 | 0 | 2 | 4 | 94 | -113 | -19 |
| 2013-2014 | 0 | -1 | -1 | 115 | 0 | 8 | 0 | 123 | -143 | -20 |
| 2014-2015 | 0 | 0 | 0 | 100 | 1 | 6 | 1 | 108 | -121 | -13 |
| 2015-2016 | 0 | 0 | 0 | 89 | 0 | 4 | 3 | 96 | -113 | -17 |
| 2016-2017 | 1 | 0 | 1 | 122 | 20 | 1 | 1 | 144 | -85 | 59 |
| Average | 0 | 0 | 0 | 103 | 4 | 4 | 2 | 113 | -115 | -2 |









MBR0065 Page 1 of 1 7/21/2017 12:48:35PM